TROPICAL-INDIANA

Wall-face pan & concealed cistern

- Parente Martine WATER RATING
- In-wall or In-duct cistern
 Push-button options
 Wall or floor waste

outlets



Installation drawing for S-trap floor outlet with 60-100mm set-out



Pan: Wall-face Tropical 555mm projection.

Order Code XL2015WF

Colour: White

Cistern: Concealed in-wall, in-duct or

in-vanity. Order Code XL3001

Push Plate: See separate gallaria sheet

Waste outlet: S-trap through floor.

Order Code XLDFB02

Pan water inlet: Ø40 UPVC DWV

Seat: Soft close. Order Code TR-SEAT

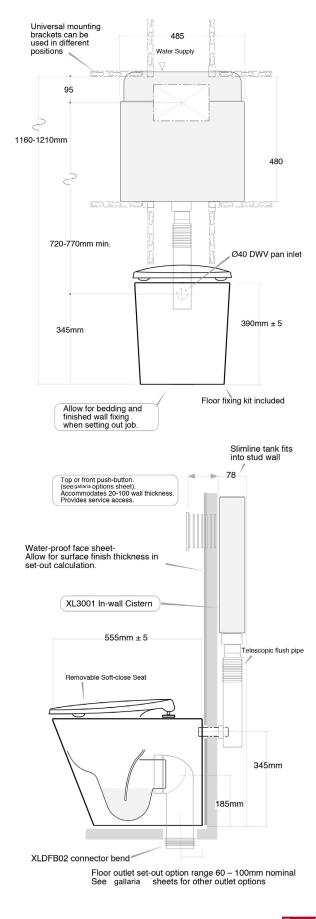
Flush options: WER 4-star 4.5/5 litre

WER 3-star 6/3 litre

WMKA30025 watermark

All sizes are nominal As with all vitreous china products variations occur. Each individual piece should be checked for size.

Gallaria Bathware





TROPICAL-INDIANA

Wall-face pan & concealed cistern

- WATER RATING
- In-wall or In-duct cistern
 Duch button options

outlets

Push-button options Wall or floor waste



Installation drawing for S-trap floor outlet with 80-140mm set-out



Pan: Wall-face Tropical 555mm projection.

Order Code XL2015WF

Colour: White

Cistern: Concealed in-wall, in-duct or

in-vanity. Order Code XL3001

Push Plate: See separate gallaria sheet

Waste outlet: S-trap through floor.

Order Code XLDFB09

Pan water inlet: Ø40 UPVC DWV

Seat: Soft close. Order Code TR-SEAT

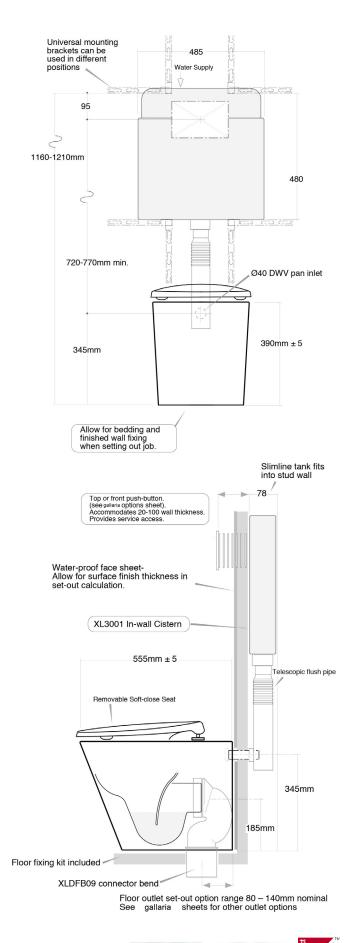
Flush options: WER 4-star 4.5/5 litre

WER 3-star 6/3 litre

WMKA30025 watermark

All sizes are nominal As with all vitreous china products variations occur. Each individual piece should be checked for size.

Gallaria Bathware





Standard

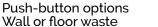
TROPICAL-INDIANA

Wall-face pan & concealed cistern



In-wall or In-duct cistern
 Push-button options

outlets





Installation drawing for through-wall outlet.



Pan: Wall-face Tropical 555mm projection.

Order Code XL2015WF

Colour: White

Cistern: Concealed in-wall, in-duct or

in-vanity. Order Code XL3001

Push Plate: See separate gallaria sheet

Waste outlet: Through-wall. Pan collar and

pipe not supplied.

Order Code XLDFB09

Pan water inlet: Ø40 UPVC DWV

Seat: Soft close. Order Code TR-SEAT

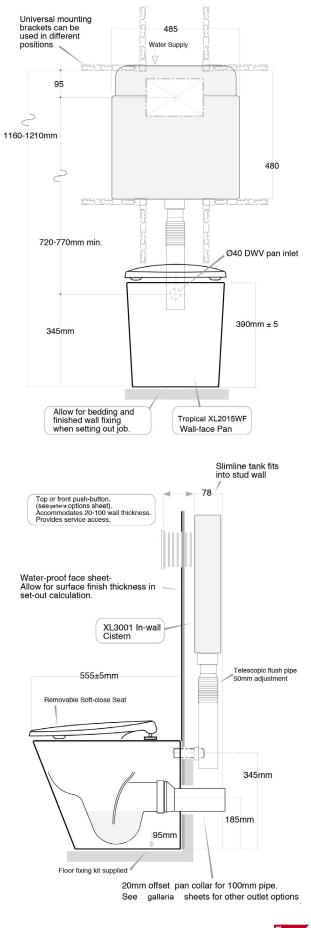
Flush options: WER 4-star 4.5/5 litre

WER 3-star 6/3 litre

WMKA30025 watermark

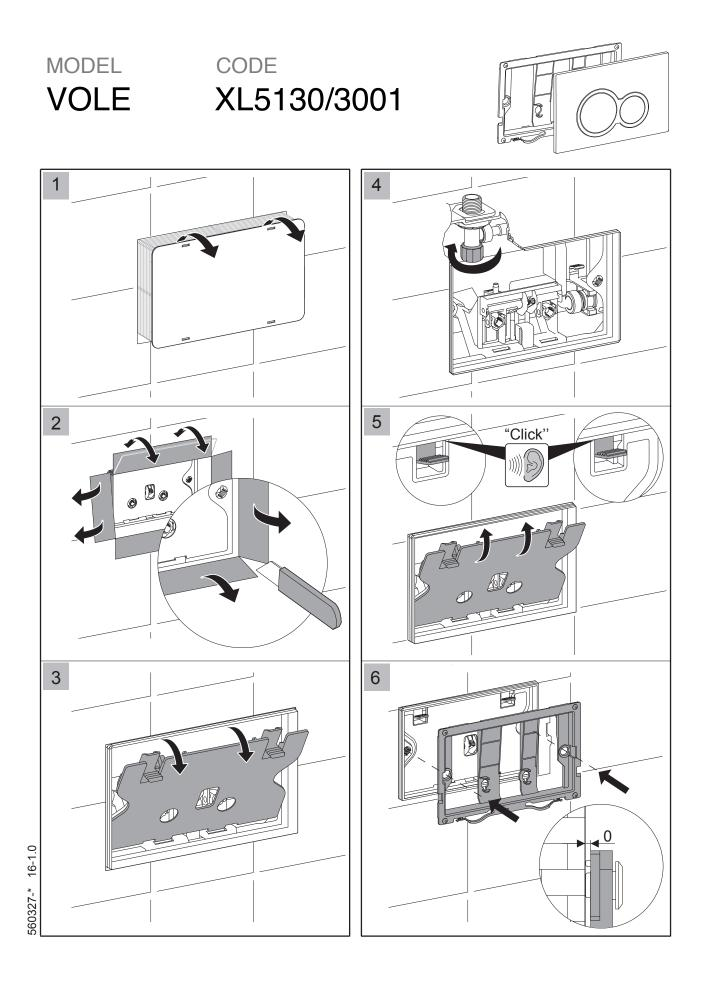
All sizes are nominal As with all vitreous china products variations occur. Each individual piece should be checked for size.

Gallaria Bathware





gallaria



Installation - Indianan Cistern

gallaria



